

# 

DESIGN&PROCUREMENT

Senior Living Salon & Spa Equipment





## **OUR STORY**

**PS Design & Procurement** officially launched in 2016 backed with PS Salon & Spa's 15+ years of operations, functionality, ROI, and licensing knowledge specifically in the senior salon & spa space after coming to the realization that we have an extremely unique wealth of knowledge that is **immensely valuable** to developers, architects, interior designers, and operators as they develop, re-develop, renovate, and/or purchase equipment for salons & spas in all levels of senior living communities.

Both the overall design/layout and purchasing/specifying the right salon & spa equipment directly impact residents' satisfaction, safety, & comfort in addition to ROI, general functionality, and the ability to properly license the salon & spa spaces once complete and ready for operation.

By partnering with us for both salon & spa design consultation AND equipment procurement, hundreds of companies/organizations across the country have saved significant capital, built brand consistency & marketing appeal towards residents/families and beauty professionals, avoided costly necessary changes post-project-completion, & eliminated licensing risk/exposure.

## **OUR SERVICES**

# EQUIPMENT PROCUREMENT & GROUP PURCHASING

Single project proposals, single/low quantity orders, and group purchasing platforms available.

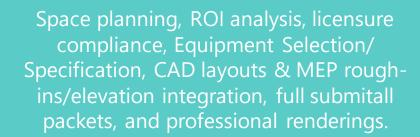
Access to specifications from our custom portfolio of salon & spa equipment. (Completely customized to be senior-friendly, and client-customizable in finish & features)

Industry-Best Pricing & Warranties.

Quick-ship or Completely Custom equipment available.

# **DESIGN CONSULTATION**& SPACE PLANNING\*

Simple Plan review or full floorplan design services available.



Seamless integration with all parties: developers, architects, interior designers, and operators.

\*Included at no additional cost when equipment is procured through PS.



## IT'S ALL IN THE DETAILS

#### **INTEGRATED HOOKS**

FOR DRYING SHAMPOOO CAPES

#### **TILT OUT CABINET**

FOR CLEAN LINENS

#### **TILT OUT CABINET**

WITH HAMPER FOR SOILED LINENS

#### MOBILE PEDICURE FOOT SPA

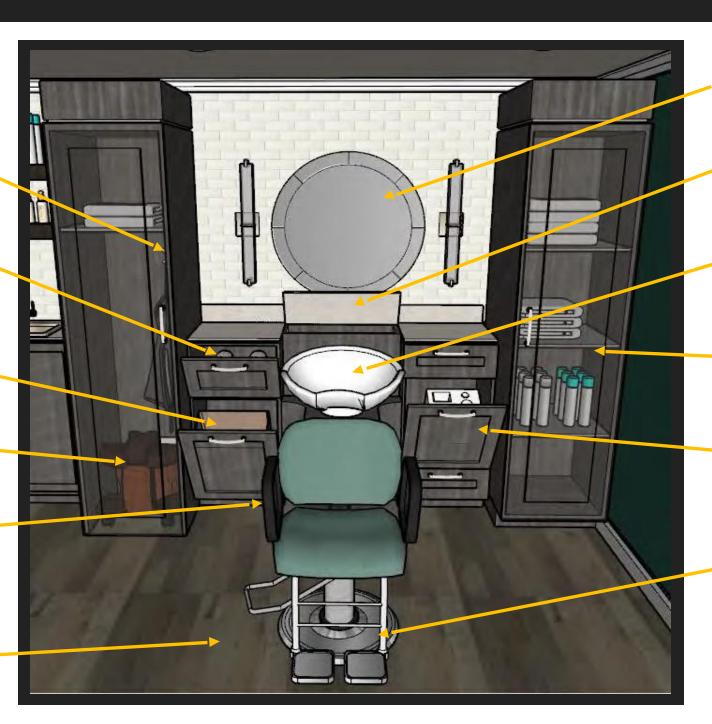
FOR RESIDENTS TO RECEIVE PEDICURES
AT WHEELCHAIR OR ANY SALON CHAIR.
SHOWN IN CUSTOM ROLL-IN STORAGE
CABINET TO PROTECT VALUEABLE
FLOORPSPACE & AESTHETICS.

#### **OPEN ARM REST DESIGN**

EASY GRIP ARM RESTS TO ALLOW RESIDENTS TO SELF-STABALIZE

#### ABSENCE OF FLOOR MAT

FLOOR MATS CAN BE TRIPHAZAR
D FOR RESIDENTS, AND CAN BE
PERCIEVED AS "HOLES" IN THE GROUND
FOR THOSE WITH DEMENTIA



#### SMALLER MIRROR

LARGER MIRRORS OFTEN CAUSE CONFUSION FOR RESIDENTS WITH DEMENTIA

## BOTTLE WELL STORAGE WITH SHORTENED LIFT LID

FULL COVERAGE LIFT LIDS CAUSE ANXIETY
AND SAFETY CONCERNS

#### **TILTING SHAMPOO BOWL**

CREATES CUSTOMIZED FIT FOR RESIDENT COMFORT & IS WHEELCHAIR ACCESSIBLE

#### **ENCLOSED CABINET STORAGE**

PER STATE BOARD REQUIREMENTS, LINENS & CHEMICAL PRODUCTS TO BE STORED IN ENCLOSED CABINETRY. (LOCKS TO BE ADDED PER REQUEST)

## TILT-OUT CABINET WITH HOT TOOL APPLIANCE HOLDER BLOCK & POWER STRIP

PLACED TO THE RIGHT OF THE SHAMPOO BOWL & ENCLOSED IN CABINETRY FOR MAXIMUM SAFETY AND FUNCTIONALITY

#### **FULL ACCESS FOOTREST**

FOOTREST FULLY OSCULATES OUT OF THE WAY FOR A COMPLATELY UNOBSTRUCTED FNTERY & FXIT

## **ARE YOUR SALONS?**

#### **DESIGNED WITH RESIDENTS IN MIND?**

- Equipment *specifications* and *service offerings* should based on resident level of care, safety, and comfort. Salon equipment with very specific features that have been added or modified is a must to ensure resident satisfaction and safety & reduce staff turnover.
- ROI & Productivity. Equipment *quantities* should be based on the number of residents and level of care to ensure ideal workflow and maximum amenity utilization.
- An appealing aesthetic and professional, commercial-like environment is expected.

### LICENSABLE FOR OPERATION?

- Every Salon & Spa must be licensed properly through it's State Board of Cosmetology in order to operate, and for the operator to hold proper business licensure and liability insurance coverage. (Some locations require additional licensure through the city, township, fire marshall, etc. Massage licensure is typically separate.
- State Board of Cosmetology requirements for licensure vary dramatically from state to state, ranging with requirements related to minimum square footage, restroom proximity, sink types, and many other details.
- While the salon operator/vendor is typically responsible for obtaining the required licensure prior to operation, the design and specification
  process needs to take these requirements into special consideration.

#### A MARKETING & REVENUE DRIVER?

• The combination of an ideal layout/workflow, the right equipment, the ability to obtain proper licensure, and a focus on aesthetics will not only **appeal** to **residents and their adult children** to ensure your amenity is benefiting you from a marketing standpoint, but to professional salon operators/ beauty professionals as well, leading to **talent retention and resident satisfaction**.

## **OUR PARTNERS**









































## **KEY INDUSTRY PARTNERSHIPS**






















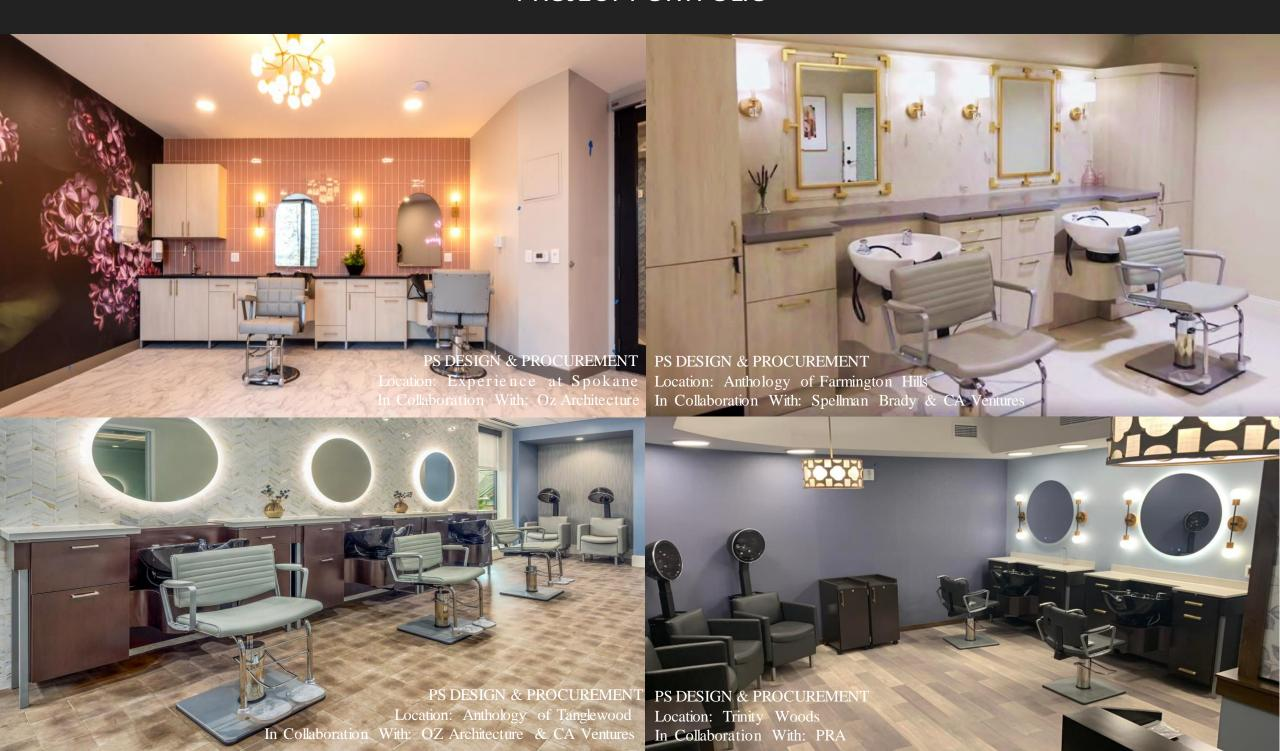












## SAMPLE EQUIPMENT LOOKBOOK

SCAN OR CLICK THE IMAGE BELOW TO VIEW SAMPLE EQUIPMENT FROM VARIOUS CATEGORIES OF SALON & SPA EQUIPMENT



## SAMPLE PROCESS

#### **New Development**

- Client (or Project Contact) provides project information + .dwg file to PS (as soon as the amenity space location is defined within the building plans in CD or DD phase)
- PS provides recommended floor plan & equipment specifications
- Client (or Project Contact) provides approved equipment specification selections & finishes
- PS provides full product data / install packet to Client & GC
- PS procures equipment & organizes order logistics according to project schedule w/GC (ideally Client-Purchased, GC-Installed)
- GC receives & installs equipment (PS available for support throughout process)
- Residents & Beauty Professionals enjoy a safe, licensable, and beautiful salon space



## SAMPLE PROCESS

## Re-Development/Renovation

- Client provides project information, dimensioned as-built plan & as-built photos
- PS provides recommended floor plan & equipment specifications
- Client provides approved equipment specification selections & finishes
- PS provides space renderings (if desired; cost associated; sample below)
- PS procures equipment & organizes order logistics according to project schedule
- PS provides invoice & full product data / install packet
- Client organizes receipt & installation of equipment (PS available for support throughout process)
- Residents & Beauty Professionals enjoy a safe, licensable, and beautiful new salon space

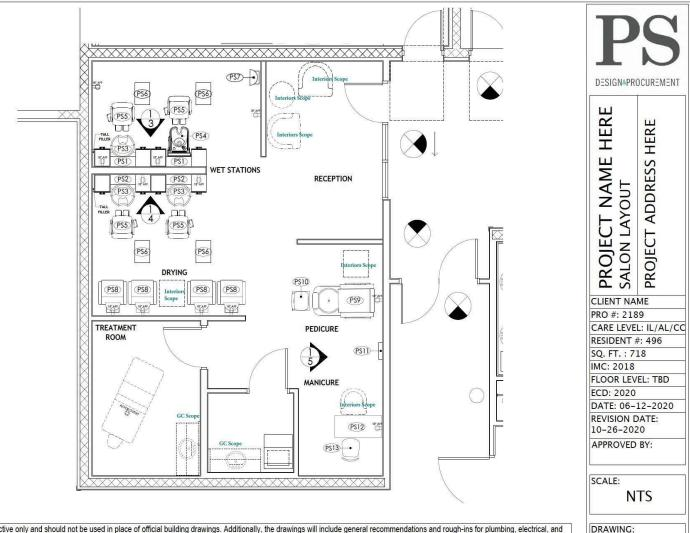


SAMPLE FLOORPLAN

- Keyed/Coded Floorplan
- MEP & Millwork Elevations
- Product Data Sheets & Installation Instructions

## SALON EQUIPMENT INSTALL KEY

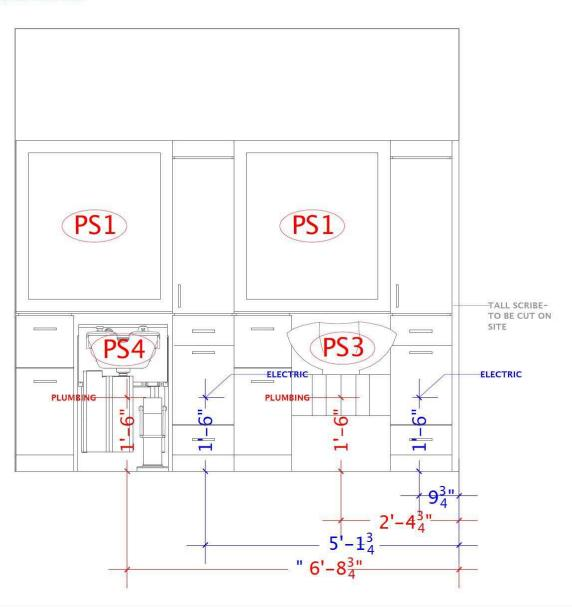
EQUIPMENT CODE	QUANTITY	EQUIPMENT NAME
PS1	2	53" WET STATION WITH RIGHT SET TOWER
PS2	2	53" WET STATION WITH LEFT SET TOWER
PS3	3	TILTING SHAMPOO BOWL
PS4	1	ADJUST-A-SINK
PS5	4	ALL-PURPOSE CHAIR
PS6	4	STYLIST CADDY
PS7	1	MOBILE DRYER
PS8	4	DRYER CHAIR
PS9	1	PEDICURE CHAIR
PS10	1	PEDICURE TECH STOOL
PS11	1	NAIL POLISH DISPLAY
PS12	1	MANICURE TABLE
PS13	1	MANICURE TECH STOOL



1 OF 5

These drawings are intended as a directive only and should not be used in place of official building drawings. Additionally, the drawings will include general recommendations and rough-ins for plumbing, electrical, and ventilation, but our designers are not licensed architects or engineers and PS Design & Procurement does not assume any responsibility or liability in regards to state, federal, or local building codes. Licensed architects, contractors, plumbers, and electrician should be engaged for these specific needs.

#### SAMPLE WET STATION ELEVATION FOR ROUGH-INS



These drawings are intended as a directive only and should not be used in place of official building drawings. Additionally, the drawings will include general recommendations and rough-ins for plumbing, electrical, and ventilation, but our designers are not licensed architects or engineers and PS Design & Procurement does not assume any responsibility or liability in regards to state, federal, or local building codes. Licensed architects, contractors, plumbers, and electrician should be engaged for these specific needs.

PS

DESIGN&PROCUREMENT

PROJECT NAME HERE SALON LAYOUT

CLIENT NAME

PRO #: 2189

CARE LEVEL: IL/AL/CC

RESIDENT #: 496 SQ. FT. : 718

IMC: 2018 FLOOR LEVEL: TBD

ECD: 2020

DATE: 06-12-2020

REVISION DATE: 10-26-2020

APPROVED BY:

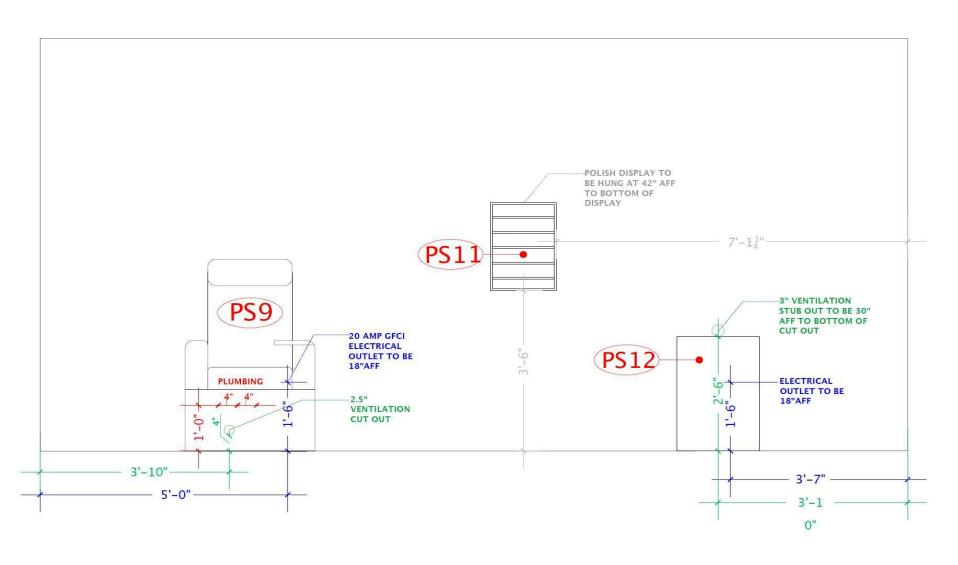
SCALE:

NTS

DRAWING:

3 OF 5

#### SAMPLE MANICURE & PEDICURE ELEVATIONS FOR ROUGH-INS



These drawings are intended as a directive only and should not be used in place of official building drawings. Additionally, the drawings will include general recommendations and rough-ins for plumbing, electrical, and ventilation, but our designers are not licensed architects or engineers and PS Design & Procurement does not assume any responsibility or liability in regards to state, federal, or local building codes. Licensed architects, contractors, plumbers, and electrician should be engaged for these specific needs.

DESIGN&PROCUREMENT

PROJECT ADDRESS HERE

HERE

NAME SALON LAYOUT

CLIENT NAME

PRO #: 2189

CARE LEVEL: IL/AL/CC

RESIDENT #: 496

SQ. FT.: 718 IMC: 2018

FLOOR LEVEL: TBD

ECD: 2020

DATE: 06-12-2020

**REVISION DATE:** 10-26-2020

APPROVED BY:

SCALE:

NTS

DRAWING:

4 OF 5



## PS Custom Retractable Pedicure Chair w/ Ventilation Ducting & Relaxor



#### DESCRIPTION

This Retractable chair is the industry's most compact luxury mani/pedi chair. The chair features a retractable, motorized, fully plumbed pedicure bowl. With a retracted footprint similar to that of a standard armchair, the Retractable Compact chair is an incredible space saver, and an easy replacement for uncomfortable banquettes. Its versatility maximizes revenue through flexible scheduling for either manicures, pedicures, or express combo treatments. This luxurious, bespoke chair is hand upholstered from a broad array of fabric selections and finishes. Electronic chair, bowl and footrest adjustments enable perfect client and technician ergonomics. The hidden pedicure unit features whisper quiet, reliable pipeless hydrotherapy, and is packed with practical features including a hand sprayer, power remote drain, and convenient plumbing connects.

\*The units act as a source capture unit with pass-through ventilation only with a concealed airflow and outlet duct in order to be hooked up to building ventilation.

\*All ventilation mechanics, switches, fans, etc are from the building.

#### MATERIAL/FINISH

Vinyl: TBD Laminate: TBD

Glass Color: Black or White:

TBD

Powder Coat Basin Trim: Black or White TBD

#### WARRANTY

All items have a two year warranty, unless otherwise noted

#### ELECTRICAL

- -110V/220V available
- -9.5 ft long cord
- -International plug
- options
- -Chair and tub = 7.9 Max
- Amps
- -Relaxor® = 4 Max Amps -Discharge Pump = 1.5
- Max Amps

#### PLUMBING

Flex Line Connections Recommended. Must install to wall plumbing.

\*See drawings for more details.

#### SIZE/ DIMENSIONS

#### Chair Dimensions:

• Chair Height: 50.25" (128 cm)

• Seat Height: 22" (56 cm)

#### **Footprint Dimensions:**

- Tub retracted: 30.25" (77 cm)
- Tub extended: 57.5" (146 cm)
- Width: 31.5" (80 cm)
- Tilt: Allow 10" 12" (25 cm 31 cm) behind chair for

\*\*Conceptual Photo

back tilt / plumbing access

## REFERENCES

Kristin Comell
SUNRISE SENIOR LIVING
McLean, VA
M: 571-314-3531
kristin.cornell@sunriseseniorliving.com

Jenny Hathaway
BALFOUR SENIOR LIVING
Louiseville, CO
M: 303-564-4546
jhathaway@balfourcare.com

Zach Lunden
PILLAR/ MERRILL GARDENS
Seattle, WA
T: (253) 448-3081
zachl@pillarproperties.com

Brett Montgomery
ALLIANCE RESIDENTIAL
San Diego, CA
T: 909.229.2189
bmontgomery@allresco.com

Julia Bailey
OZ ARCHITECTURE
Denver, CO
M: 847-946-2888
jbailey@ozarch.com

Tiffany Spooner
CARE PURCHASING SERVICES
Delray Beach,FL
T: 561-894-7617
spoonertiffany@carepurchasing.com

David Benien
ERICKSON SENIOR LIVING
Baltimore, MD
M: 410-829-6577
david.berrien@erickson.com

Stacy Hollinger RLPS INTERIORS Lancaster, PA T: 717.560.9501 shollinger@rlps.com

Jennifer Sodo EUA Milwaukee, WI T: 414.291.8189 jennifers@eua.com

"Erickson Living has been very pleased with our ongoing successful partnership with PS Design & Procurement. Over the years, the process has been easy, and the quality of work outstanding – and most importantly, our residents continue to enjoy their salon experiences! I would not hesitate to recommend your firm to others."

- David Berrien, Erickson Senior Living